THE SPANISH CRISIS: BACKGROUND AND POLICY CHALLENGES

Javier Suarez CEMFI

Simposio de Moneda y Crédito, Madrid, 4-5 November 2010

1. Introduction

- Strange paper, written in turbulent times, with a sense of urgency
- Patent dichotomies between inside and outside views
- Many opinions and pieces of information circulated around those days fed the worries
 - by exaggeration & lack of perspective or...
 - by lack of transparency & denial of underlying problems

 Economic policies did not look like an adequate response to the depth and complexity of the crisis:

With structural roots, precipitated by financial crisis, easily convertible into a solvency crisis

- It was time for much more decisive policy action, on the shortterm and structural fronts
- Skeptics thought:
 - * The situation was too severe for other exit than bankruptcy
 - * Policy-makers would not have courage, support or long-term view to undertake remedial action

Main goal:

Balanced (yet subjective&selective) assessment of the situation

- The non-catastrophist message can be stated in *medical* terms:
 - The patient was severely ill, but not yet dead
 - If properly treated, he could survive
 - Proper treatment requires paying a short-term cost: political will is essential to make the treatment viable
 - International pressure was good (rather than evil) to help us put the patient under treatment

Finally, in a moralist (regenerationist?) tone:

 Once the patient recovers, his life will have to be different, abandoning the excesses and dysfunctions of the past

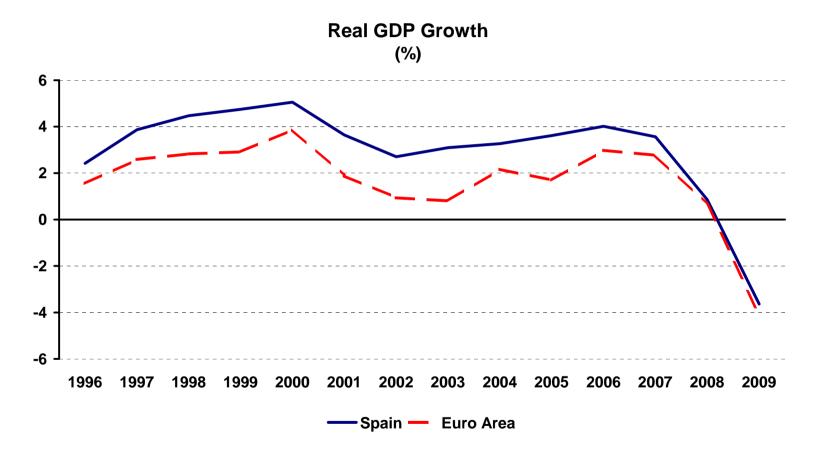
- Style is mid way a report and an essay
 - No proofs or formal evidence, but collection of facts, interpretations, informal predictions and policy implications
 - Many interpretations based on existing formal work but no attempt to survey the literature
- View as of June 2010 with no attempt to update the assessment (historical testimony)
- ullet Several things have happened since then o brief account in my conclusions

Overview

- 2. Abrupt end of a long growth cycle
- 3. Accumulated imbalances
- 4. The fiscal nightmare
- 5. Territorial dimension of the fiscal problems
- 6. Concerns on banks
- 7-11. Overcoming the crisis
 - 12. Afterword

2. Abrupt end of a long growth cycle

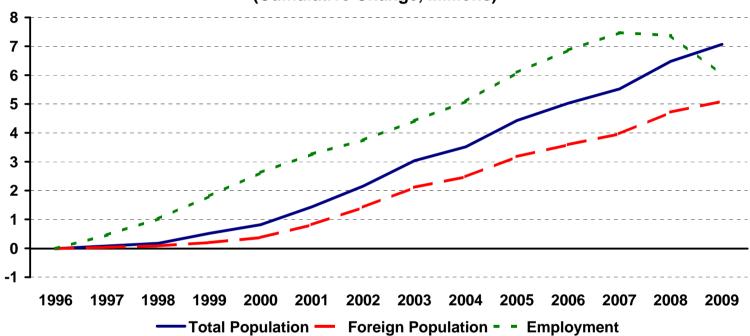
• Abrupt end of a long high growth cycle started around 1996:



• Process involves several interrelated developments

Feature 1: High population growth

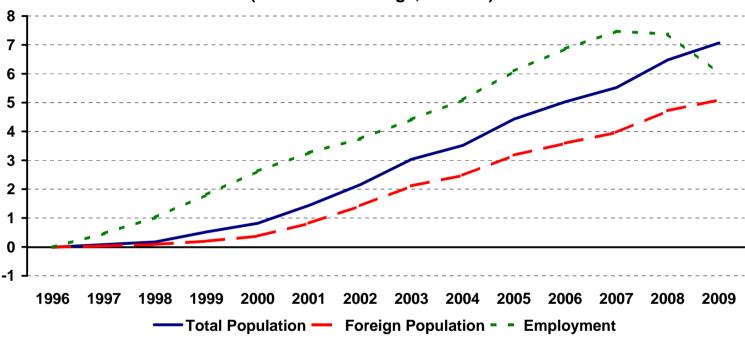
Population and Employment Growth (Cumulative Change, Millions)



- Mostly due to immigration (40→47 mill)
 - Country of emigration \rightarrow return \rightarrow immigration (>+5mill)
 - Registered foreign population $<2\% \rightarrow >12\%$ in 2009

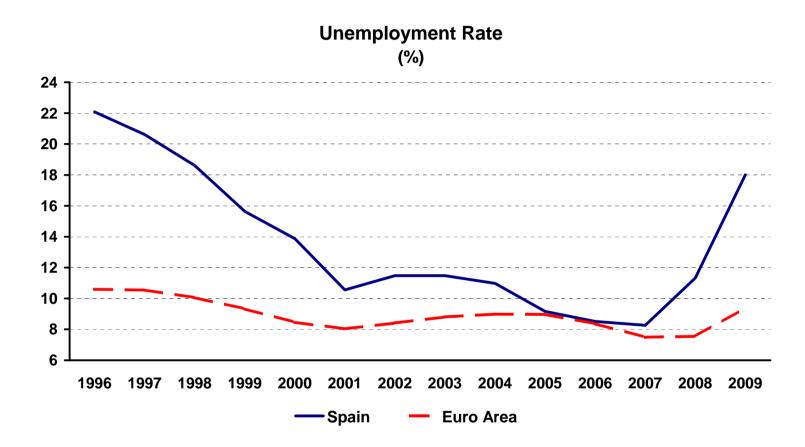
Feature 2: High job creation (1/2)

Population and Employment Growth (Cumulative Change, Millions)



- People employed: $13 (96) \rightarrow 20 (07) \rightarrow 18.5 (10)$
 - Both more active local population + immigrants found jobs
 - Immigrant workers popularly perceived as needed

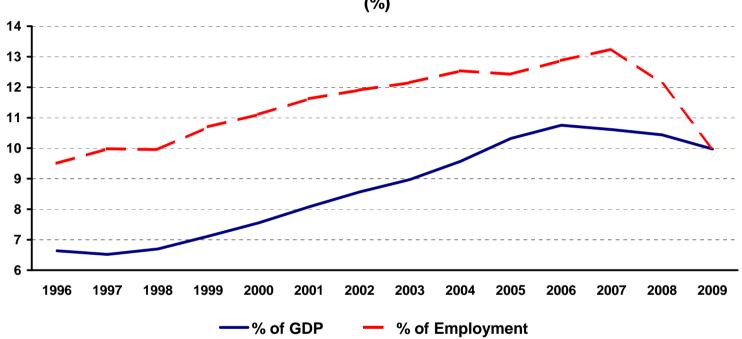
Feature 2: High job creation (2/2)



• Unemployment: 25 (93) \rightarrow 8 (07) \rightarrow 20 (10) %

Feature 3: Construction and real estate booms (1/2)

Share of Construction in GDP and Employment (%)



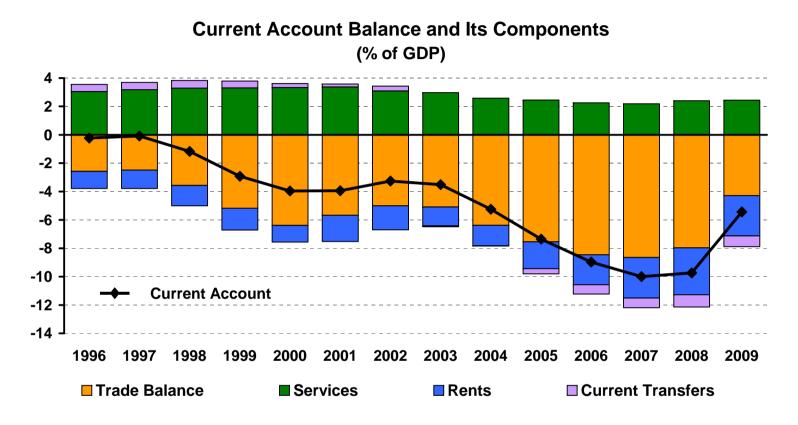
- Dwellings: 194,871 (96)→ 597,632 (2006) units (=rest of EU)
- ullet Employment share: 9.5
 ightarrow 13
 ightarrow 10 %
- \bullet GDP share: $7 \rightarrow 11 \rightarrow 10 \%$

Feature 3: Construction and real estate booms (2/2)



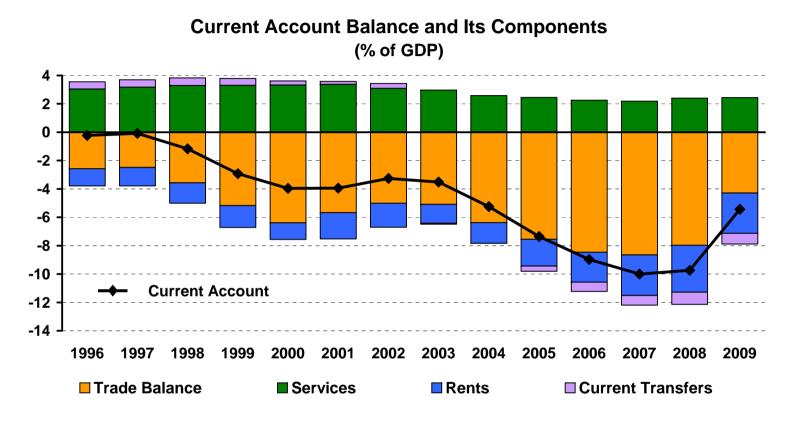
- Explosion in real housing prices: $-2 \rightarrow 14 \rightarrow -7 \%$
- Bubble bursting?

Feature 4: High trade and current account deficits (1/2)



- Sustained trade deficit (structural feature), traditionally largely covered with net revenue from services
- Tourism remained single most important industry: 11% employment,
 11% GDP, gross CA contribution of 4% of GDP

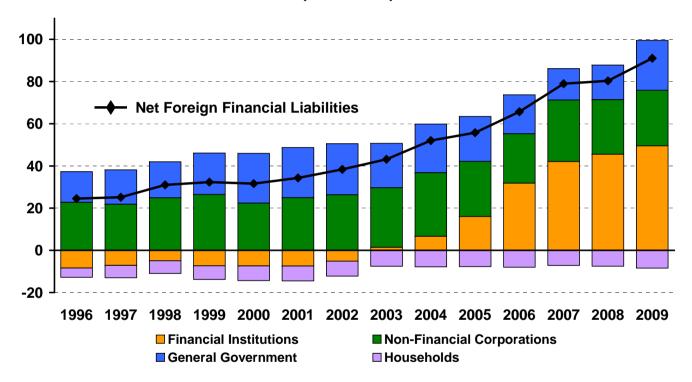
Feature 4: High trade and current account deficits (2/2)



- But strong domestic demand \rightarrow larger trade deficit (2.6 \rightarrow 8.7%)
- Other factors: Spaniards tourism abroad, immigrant remittances, less transfers from EU
- Result: record CA deficit in 2007

Feature 5: Increasing reliance on external financing (1/3)

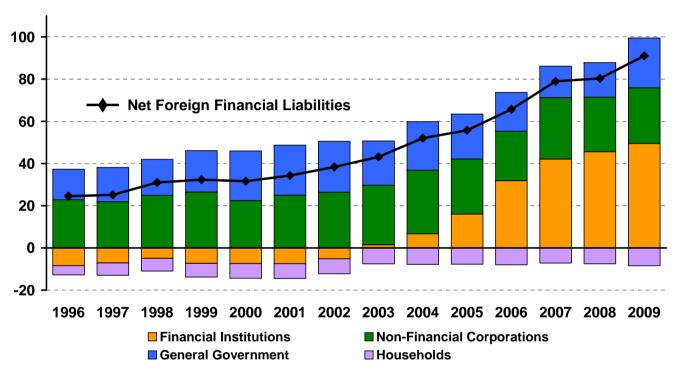
Net Foreign Financial Liabilities by Sector (% of GDP)



- Unavoidable counterpart of CA deficit: external *indebtedness*
 - In good years, a private sector phenomenon
 - Government deficit<GDP growth⇒ Debt 67% (96)→36% (07)

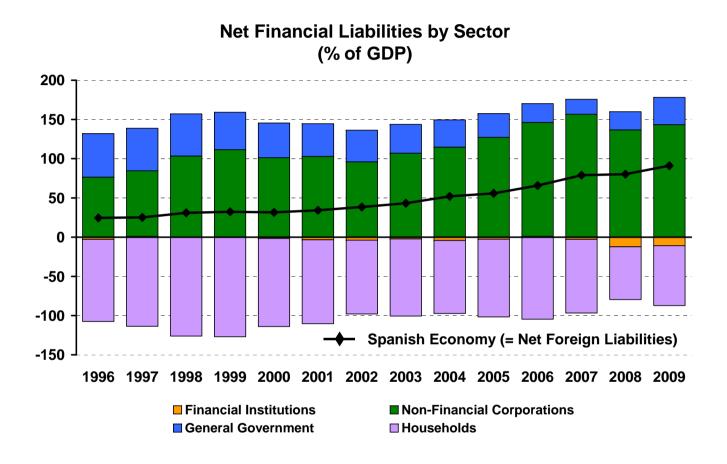
Feature 5: Increasing reliance on external financing (2/3)





- Net needs of non-financial corporations (largely covered by banks)
- Weaker net financing capacity of households (↑mortgage debt)
- Largest negative position: banking sector (various instruments)

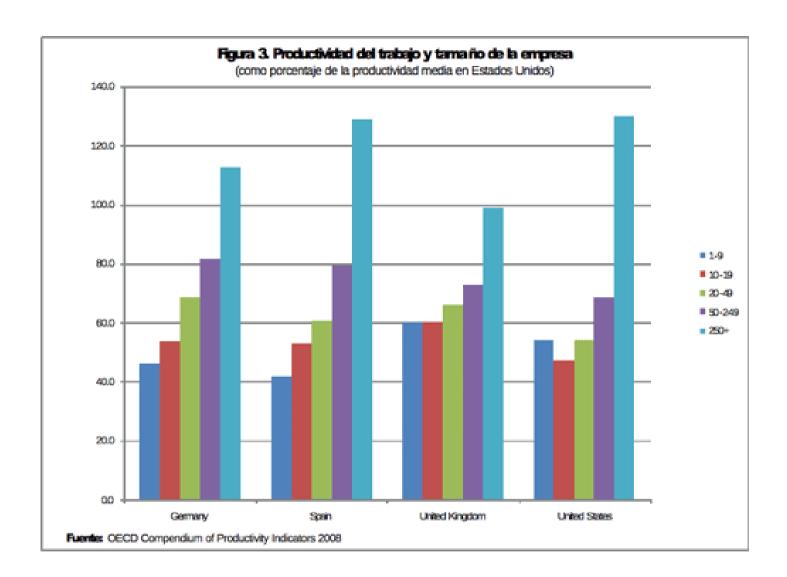
Feature 5: Increasing reliance on external financing (2/3)



- Final receivers of net financing: corporations and the government
- Yet households leveraging process is very obvious from 2000

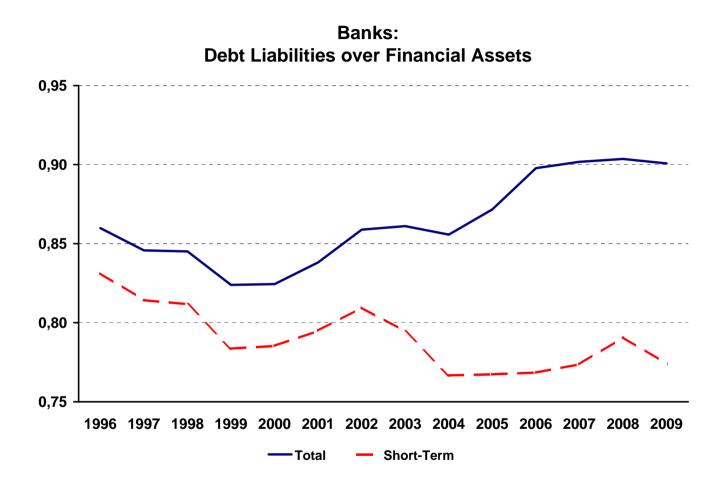
Feature 6: Emergence of internationalized corporate sector

- Additional to population and housing developments...
 Changes in financial needs of the economy are also related to the success story of many financial and non-financial corporations
- Many turned into large international business groups:
 - BBVA, Santander; Repsol; ACS, Ferrovial;Indra; Telefonica; Inditex,...
 - Interesting "history chapter" to write
 - (→ accumulation of real and financial assets in Spain & abroad)
- Comparable in productivity to large US and German firms



[Source: post by Pol Antràs in NeG, 1/11/2010]

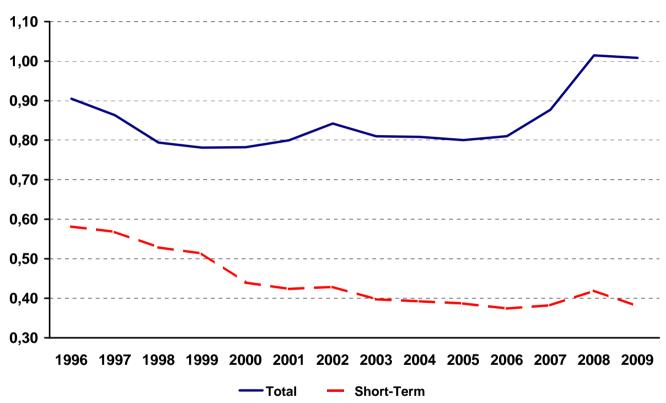
Feature 7: Financially dependent but reasonably capitalized



- Financial liabilities include debt and equity-like liabilities
- Net debt liabilities/Total financial assets ratios→more tranquilizing

Feature 7: Financially dependent but reasonably capitalized'





- Financial liabilities include debt and equity-like liabilities
- Net debt liabilities/Total financial assets ratios→more tranquilizing

Feature 8: Apparent success story (circa 2004)

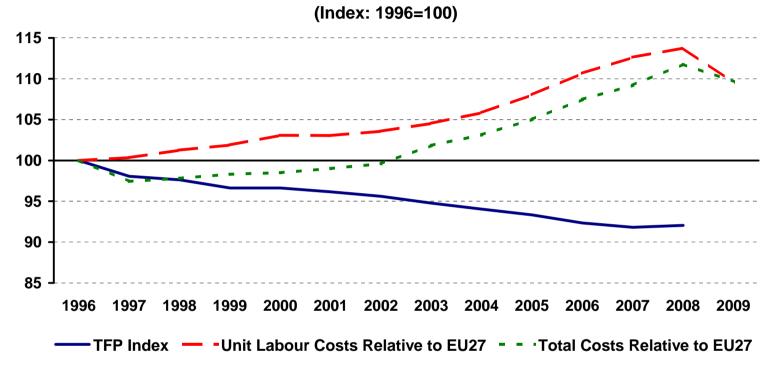
- 1. Improvements in public physical infrastructures
- 2. Rebalancing of demographics
- 3. General imprint of modernization (private&public equipments)
- 4. Solid social infrastructures, despite the many perceived pitfalls
- 5. Much more open economy
- 6. Internationally competitive financial system
- 7. Solid financial and non-financial firms (some multinationals)

3. Accumulated imbalances

Signs of a latent accumulation of imbalances (circa 2004):

- 1. Over-specialization in residential construction [undisputed now, F4]
- 2. Disappointing performance of productivity [rather undisputed, F11]
- 3. Cumulative loss of competitiveness, according to standard metrics [disputed by some, F11]
- 4. Excessive "duality" in the labor market [undisputed]
- 5. Unsustainable growth in real housing prices [undisputed now, F5]

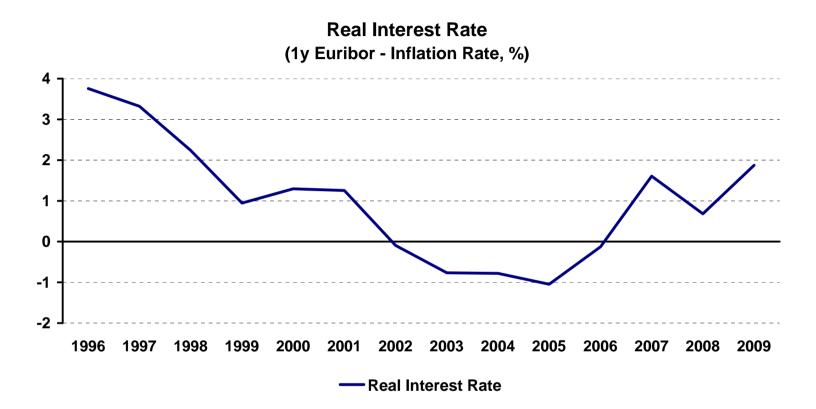
Productivity and Competitiveness



Relevant issues:

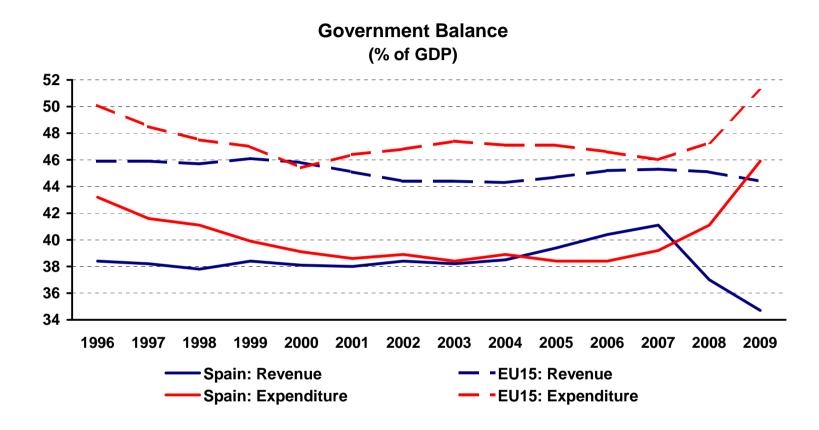
- 1. Awareness and policy inaction
 - Authorities should have been aware... but awareness led to little corrective action
 - Reforms commonly frustrated by incumbents' opposition
- 2. Bank provisioning rules
 - Dynamic provisions were only response to the credit side of housing & construction boom
 - Did not stop the boom but gave banks a buffer

3. Monetary policy



- Potential tool to fight the bubble was no longer under control
- ullet EA asymmetric developments \to no clear case for tightening (e.g. credit growth: ES, IE & NE vs. FR, DE & IT)
- Negative interest rates in boom: not macroprudentially sound

4. Fiscal policy



- Obvious alternative tool in the presence of asymmetries
- But Spanish government finances looked in good shape
- Despite convergence to European welfare state, \deficit

4. The fiscal nightmare

- Fiscal numbers (even after conventional cyclical adjustment) possibly masked a structural deficit
- Fiscal implications of construction boom [% of GDP]:
 - 1. Taxes specifically or significantly related to construction & real estate:

$$1.9 (96) \rightarrow 3.5 (06)$$

[Construction permits; property taxes, general wealth tax; inheritance taxes, taxes on the acquisition of second-hand properties]

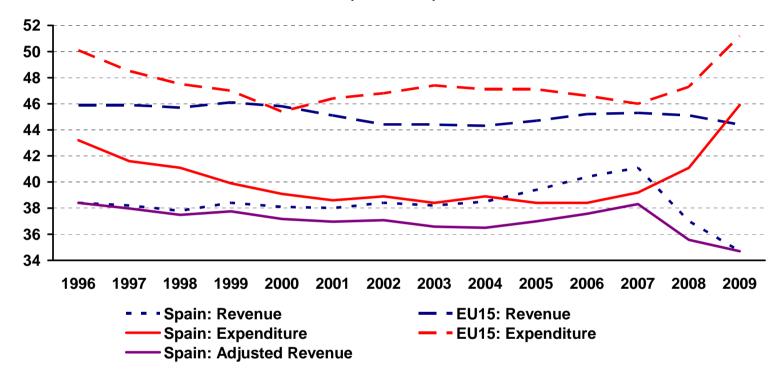
2. Part of general taxes imputed to construction:

$$2.6 (96) \rightarrow 3.9 (06)$$

[VAT + personal taxes + corporate tax]

$$\Rightarrow$$
TOTALS 4.5 (96) \rightarrow 7.4 (06) [= +2.9]

Government Balance (% of GDP)



- Only a lower bound:
 - Real state + banking boom not accounted for in 2nd part
 - Other indirect contributions of the bubble not accounted either [Job creation, low unemployment, rise in household wealth, consumption boom, immigration (\rightarrow SS balance)]

Relevant issues:

- 1. Not Greece?
 - Not systematic manipulation of government accounts
 - No intentional creation of hidden liabilities (exceptions?)
 - Apparent discipline pushed all government levels into ambitious expense plans (popularly perceived as "fair & worth paying")

2. Welfare state mentality

- Culture of enjoying life & expecting outside support in bad times
- Pro-redistributive political culture: more focus on outcomes equalization than equal opportunities

3. Subsidized incumbents

- Many industries, professionals & organizations (inc. trade unions, employer org.) center their economic lives around concessions and subsidies
- Does this explain TFP? employment rates? lost days of work? low mobility?

4. Unsustainable pension system

- Spaniards resist to believe current pension system is unsustainable
- Politicians have refused to acknowledge the truth

5. Not just Spain

- By objective standards, Spanish welfare state is smaller than in other Western European countries
 - [E.g. state pensions of any class in 2007 (per 100 inhabitants):
 - Spain 21, UK 26, France 28, Germany 33
 - Demographics + late arrival & incomplete convergence]
- ullet Welfare state under globalization & aging o challenge for Europe
- Spain should target new rather than old steady state

5. Territorial dimension of the fiscal problems

- Government decentralization continued during the good years
- Regional and local governments manage the bulk of expenses & policies using tons of regionally-segmented agencies

Relevant issues:

- 1. Limited fiscal federalism
 - Only a few taxes are fully decentralized
 - Sub-central authorities typically receive shares in large tax figures
 - + grants from central government

2. Complex center-periphery game

- Regional and local governments are "expense centers" in a politicaleconomy game where the central government is the key "revenue raising" (or borrowing) center
- The objectives pursued by central government in the game include
- (a) Guaranteeing minimal standards across the country
- (b) Preventing the accumulation of imbalances
- (c) Preserving sufficient political support in national parliament

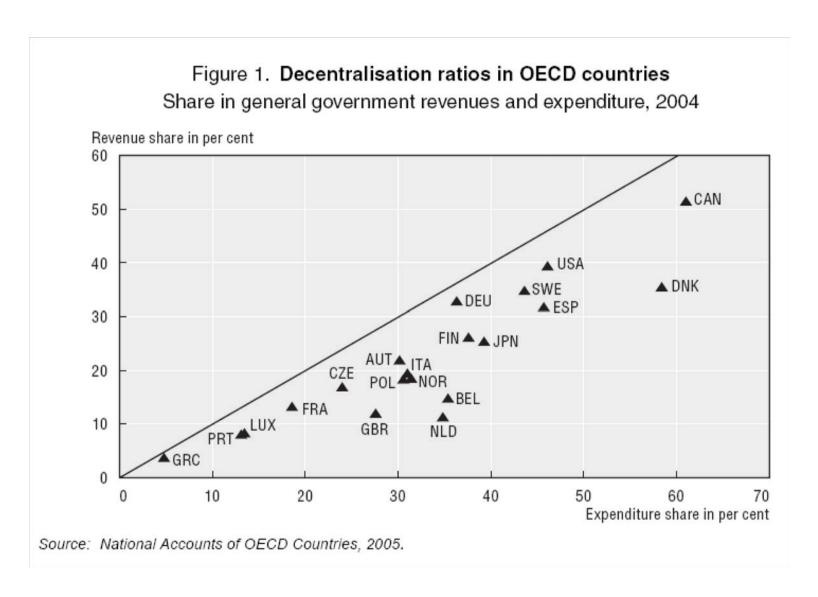
3. Result: a fiscally expansionary bias

Specially, with big national parties winning general elections with absolute majority in few occasions

[Concessions + recurrent topping up of committed expenses]

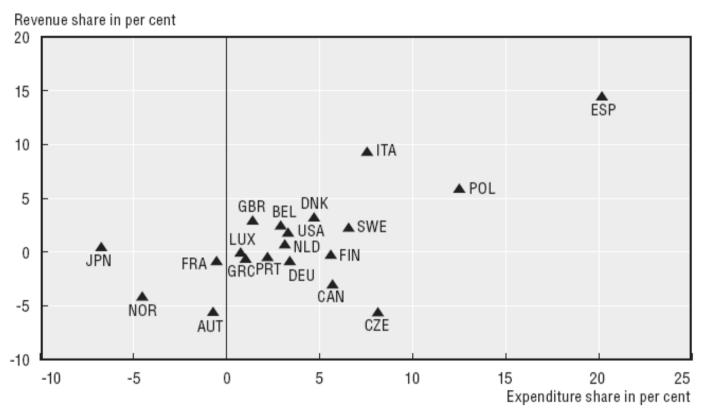
Expenditure by Government Level (% of GDP) 45 40 35 30 25 20 15 10 5 1996 1997 1998 1999 2000 2001 2002 2003 2004 2005 2006 2007 2008 2009 ■ Regional Government **■** Local Government **■** Central Government

[Downward trend in central government share only reversed with the crisis (unemployment benefits + fiscal stimulus)]



[Source: Blöchlinger & King (2006, OECD)]

Figure 2. **Decentralisation ratios, evolution**Changes expressed in percentage points, 1995-2004



Source: National Accounts of OECD countries, 2005.

[Source: Blöchlinger & King (2006, OECD)]

6. Concerns on banks

- Construction & real state boom→ our own subprime problem?
 - Yes, but not quite
 - Beware undue extrapolations [debt in books, more equity&provisions, generally stricter standards of origination, recourse debt, etc.]

Relevant issues:

- 1. Impaired assets are growing but not all banks are equal
 - Main losses: Loans to land developers & mortgages (especially those granted last) + normal cyclical rise in delinquencies
 - Impaired assets/Total assets=5.5% (03/2010) [< prior recessions]
 - Large cross-sectional differences, mostly due to regional/sectoral diversification [e.g. developers' impairment ratio =10% (03/2010)]

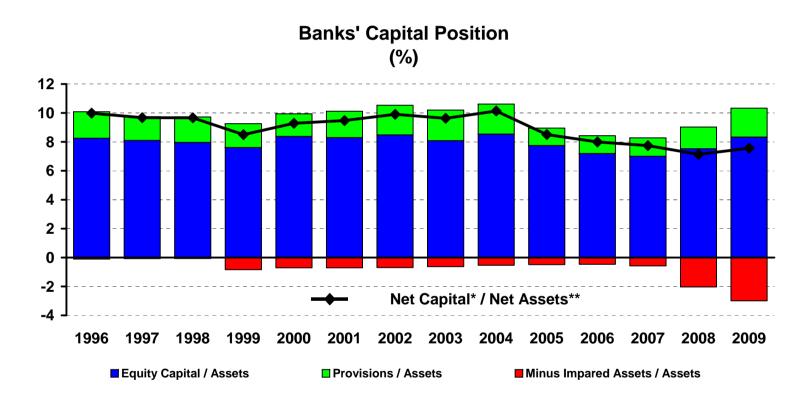
2. Dealing with asset losses

- Most banks have tried to smooth loss recognition
 E.g. acquiring real estate in cancellation of debts prior to default
- Banks are accumulating real assets for later (orderly?) sale
 - ⇒ Negative externalities: delaying price adjustment & generalizing fear of zombie banks

3. Solvency concerns

- Bank of Spain entered the crisis with good reputation
 [strict accounting rules & intervention practices + pre-provisioning + no shadow banking]
- So far two minor interventions
- Other interventions delayed/avoided with publicly-supported & long-to-orchestrate merges (under FROB I)

- Stress test calculations suggest satisfactory loss absorption capacity for two years
- But LT survival requires general recovery after that horizon



^{*} Net Capital = Equity Capital + Provisions - Impaired Assets, ** Net Assets = Assets - Impaired Assets

4. Recapitalizing viable institutions

- Consolidation synergies & lower capacity help but are no magic
- The *magic* comes from: capital sharing, ability to raise *equity* & to transform *cajas* into *bancos*

5. Liquidity problems

Main ST/MT problem (by 06/2010) was satisfying refinancing needs

- Given skepticism about access to wholesale markets (or subsidiary ECB lending) banks are fiercely competing for retail deposits
- But attempt to tap funding with local sources is unfeasible in the aggregate
- Wholesale funding or CB facilities → essential for years

6. Lending capacity problems

- Banks are trying to improve their capital positions
- The net impact of the various strategies is a tightening in credit standards & a credit crunch [or is it all demand?]
- ⇒ Will bank capital be enough to finance the recovery?

7. Spaniards' economic prospects in the boom

- Miraculous differential growth was unduly extrapolated by most
- Fed the strength of private consumption and job creation

Relevant issues:

- 1. Another source of duality:
 - Investment in real state + prospects of revaluation / inheritance promised an easy life for many
 - Meanwhile, younger workers complained about being *mileuristas* (outrageous cost of housing + long stay on fixed-term contracts)

[Yet national dream=permanent job+owned flat+paid retirement]

- 2. Supporters of the status quo (until the crisis)
 - Either on factual or expectational basis, many felt reasonably satisfied in status quo, supporting its endurance
 - Crisis extended perception that largest beneficiaries were rent seekers (real estate owners, developers, corrupt politicians)

[Sad truth: boom provided easy life not based on talent, training, diligence or hard work]

8. Overcoming the crisis

- Crisis forced traumatic acknowledgement that
 - Part of past progress was only apparent
 - Growth process could have been more solid
 (more based on productivity, creativity, talent, technology & human capital)
- Implications of the crisis (by 06/2010):
 - Quantity-based adjustment
 - Frustrated expectations
 - Massive job destruction + little job creation \rightarrow unemployment
 - Freeze of bank credit to the private sector

- Jump in household savings
- Fall in private investment
- Sudden drop in government revenue
- Unsustainable increase in government expenditure

• In sum...

- excessive unused resources
- excessive private debts
- excessive redistribution + budget deficit
 (unless strong growth resumes → fiscal suffering)

Alternatives:

- Economists' old friends: Internal devaluation + Structural reforms
- Non-exhaustive list of possible reforms \rightarrow a decalogue

The Decalogue of Reforms

- Education system
 - 1. Reward educational attainment & search of excellence at all levels
 - 2. Improve contents & quality of secondary education
- Labor market
 - 3. Eliminate duality
 - 4. Improve the collective bargaining process (flexibility of wage & non-wage working conditions)
- Pension system
 - 5. Adapt the system to demographic challenges (obvious alternatives: postponing retirement + revising entitlement formulas)

Public sector

- 6. Rationalize the government sector and, specifically, its territorial decentralization (expansion incentives, redundancies, and threats to single internal market)
- 7. Revise public programs / public prices / tax benefits (in all areas) (to improve incentive compatibility and cost-effectiveness)

Housing sector

8. Remove distortions that favor home ownership, damage rental market & discourage mobility; prevent creation of new bubbles; prevent collusion of local authorities, corruptible officials, land developers & banks

Banking sector

9. Remove doubts on bank solvency; restore the efficacy of financial intermediation; reform the savings banks sector

• Work *ethics*

10. Impulse a new economic culture in which all the dimensions of *merit* (i.e. effort, talent, entrepreneurship, professionalism, competence, diligence,...) are encouraged and better rewarded

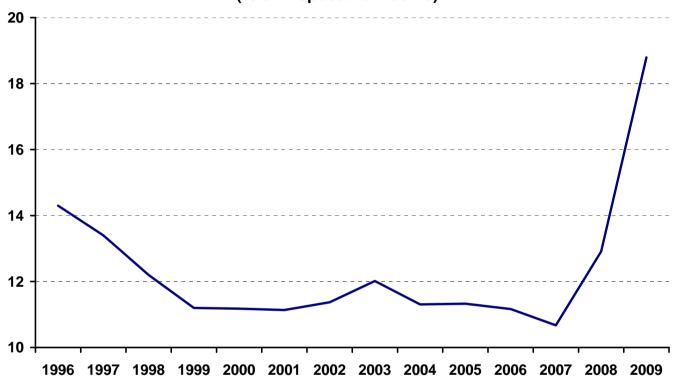
9. Views after the trauma

- By May 2010, the crisis had left the Spanish population and its leaders under state of shock
- ullet All phases of *trauma* were experienced: incredulity o rebellion o assimilation or depression
 - 1. The citizens

Complex reaction

- upward jump in savings, lower risk-taking
- changes in household composition
- changes in electoral preferences

Households Savings Rate (% of Disposable Income)



2. The government

- Crisis initially diagnosed as imported & temporary
- Later: specific problems (e.g. overspecialization in construction) were recognized
- But fiscal stimulus & commitment to generous "social policies"
 were maintained until mid 2010

Basic strategy was to wait for the rest of the world to recover

⇒ Events in May 2010 (gladly) motivated a reconsideration

3. The external analysts

- Most external analysts were skeptical since much earlier
- Some foresaw possibility of a slow, fragile & fiscally explosive recovery [even a Japanese-style Lost Decade]
- ⇒ Consensus moved to fiscal consolidation+structural reforms

4. The international investors

- International investors woke up with Iceland and Greece
- Became aware of the problems of Spain in a panicking environment
- ⇒ Possibly, over-reacted
 [Perhaps succumbing to self-fulfilling disaster prophecies]

10. A European problem

- Guaranteeing sustainability of EMU forced European leaders to
 - improvise support to sovereign debts subject to speculation
 - recommend rapid fiscal consolidation...
- ST response to a deeper weakness:
 - Lack of single fiscal policy or credible arrangements to prevent accumulation of cross-country imbalances
 - Solving this is a major constitutional challenge...
- Meanwhile, Spain is committed to EMU
 - Remaining a well-behaved European partner carries strong value
 - Possibly willing to accept sacrifices (if asked for them)
 - In fact, many countries in Europe need similar reforms

11. An opportunity for Spain

- Given the usual political resistance to structural reforms...
 - financial market turbulence
 - coordinated fiscal consolidation
 - focus of international investors on Spain
 provide an opportunity to advance in the right direction
- Current process requires political leadership & technical guidance
 - The deep fundamentals of the Spanish economy are robust
 - But rigidities and frictions impose heavy burden on recovery & growth prospects
 - Prospects of higher tax burdens and/or social unrest do not help
- Fortunately, the list of pending structural reforms is well defined

12. Afterword

Several things have happened since June 2010:

Spain

- Cut in government sector wages + freeze on pensions
- Timid labor market reform + general strike
- Other reforms announced + not yet executed
- Publication of stress tests + certain sense of financial calm
- FROB phase I completed + progress unclear since them
- Spanish football team won the world cup
- Central government tries fiscal discipline but territorial dimension is unclear
- -ST prospects: no miracle recovery + no major disaster
- Political impasse in wait for elections (most likely in 2012)

World

- German recovery surprisingly strong + US recovery at risk
- G20 process slows down + dissenting views become apparent (battle on exchange rates, not fully coordinated financial reform)
- Europe tries new financial authorities while redefining fiscal rules

[In sum, uncertainty and potential vulnerabilities]

- The key message given in June 2010 remains valid:
 - Need to eradicate idea that we can all live an easy life
 (based on a new bubble, an effortless miracle or some State help)
 - Sad trade-offs about the future of the welfare state have to be spelled out (insurance vs. incentives, generosity vs. sustainability)
 - Reform and adjustment impulse should not be relaxed!